

Year 7 2019
BYO *iPad*Parent Technology
Forum



Distinguished School

Recognized by Apple as a distinguished school for continuous innovation in learning, teaching, and the school environment.



School Plan

Strategic Direction 2:

Continued development of inquiring, critical, independent learners and leaders for the future

de Jannali High

Why iPads?

To meet the needs of the 21st Century learner

- Critical thinking
- Creativity
- Collaboration
- Communication





Year 7 2019 BYOiPad

Parent Technology Forum

Year 7 21st Century Learning course

This course was introduced in 2016 to support students in their transition to high school to develop skills in:

- literacy and writing
- digital research
- creative thinking and collaborative learning
- how to study, and
- the importance of digital citizenship

Year 7 21st Century Learning course

Course teachers:

- Mrs Graham
 Head Teacher T&L
- Ms Powell, Year Adviser
- Mr Moore, Librarian

Time commitment:

 2 hours of face-toface study each fortnight in timetabled lessons across Year 7 and 1 hour in Year 8

Deloit Report 2017



21st Century Learning

LEARNING SKILLS

- Communicating
- Collaborating
- Critical Thinking
- · Creative Thinking


LIFE SKILLS

- Flexibility
- · Initiative/Leadership
- · Productivity/Goal Setting
 - Study Skills
 - Conflict Resolution

LITERACY SKILLS

- Information Literacy
 - Media Literacy
 - Ethical Literacy
- Technology Literacy

Challenge Based Learning



The Framework

Big Idea

Essential Question

The Challenge

Guiding Questions

Guiding Activities

Guiding Resources: Web and iTunes U

Solution: Implementation

Evaluation/Assessment

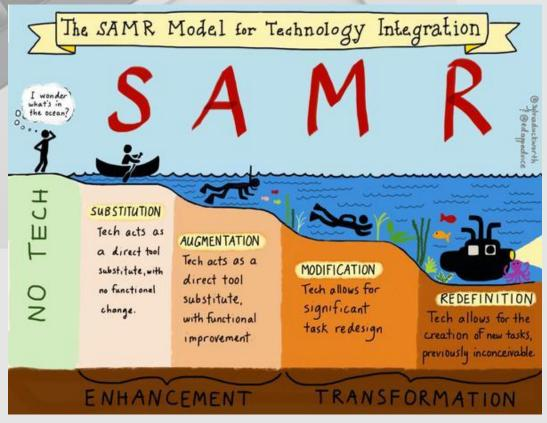
Publishing: Student Solutions

Publishing: Student Reflections

Year 7 2019 BYO iPad

Parent Technology
Forum
Learning through iPadsA Teacher perspective
Ms Powell


Learning for the future: My Classroom Experience with technology.



Examples – Consolidating what they have learnt are some examples from mixed ability classes

Words you associate with World War One













IMOVIE AND BIOGRAPHY FILMS PRESENT

A BIOGRAPHY FILMS PRODUCTION IN ASSOCIATION WITH IMOVIE


AN ELLA FILM

LIFE OF QIN SHI HUANG DI

STARRING QIN SHI HUANG DI QIN SHI HUANG DI QIN SHI HUANG DI

EDITED ELLA PRODUCTION ELLA DIRECTOR OF ELLA CASTING ELLA MUSIC TUNES COSTUME ELLA EXECUTIVE ELLA BY ELLA BY ELLA BY ELLA PRODUCER ELLA PRODUCER ELLA

WRITTEN ELLA DIRECTED ELLA



Collaborate together to brainstorm through a technological medium.

What is Commerce?

solving problems

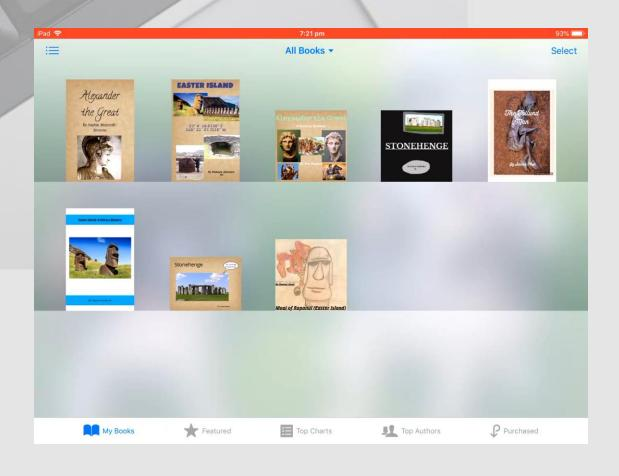
life experiences

banking






Interactive E Books on a History Mystery - Yr 7



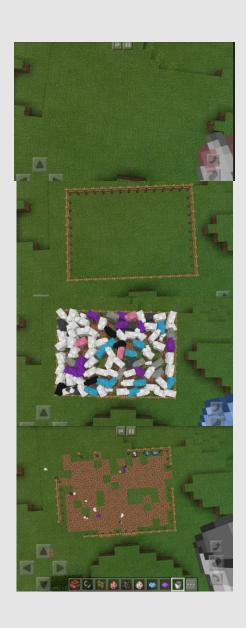
Movie Trailer - Yr 7



Gamification of Education – Yr 7

 Students completed this for a finishing activity. They were asked to show the effects of deforestation and overgrazing - demonstrating land degradation.





Year 7 2019 BYO iPad

Parent Technology Forum

Productivity Apps.



Note: Free to download with Apple purchases made after 2013


Additional Apps.



Book Creator \$7.99



Art Set \$2.99



Adobe Sketch



Google Classroom/ Suite



Popplet \$7.99



Swift Playgrounds




Google Earth



Geogebra

Additional Apps.







Mathletics



Mathspace



Apple Clips



Near pod



Video Scribe



Timeline



Quizlet



Pic Collage



Tap Typing \$ 5.99

Setting up and managing an Apple ID

What is an Apple ID?

- An Apple ID is an all-in-one account used to log into various online Apple Inc. systems such as the Apple Store, iTunes and iCloud (storage).
- Children under the age of 13 years are not permitted to have their own Apple ID account.
- Family Sharing makes it easy for up to six people, in your family, to share each other's iTunes, iBooks and App Store purchases.

iPad Specifications

The minimum specifications for an iPad in 2019 are, iPad or iPad Pro. 32GB WiFi only.

The Swift Playgrounds (coding software) application to be used at school does not run on any device older than an iPad Air.

If your child does bring a 3/4G enabled iPad to school, the Sim card <u>must</u> be removed whilst they are at school.

Recommended accessories include a screen protector, study/survivor case and <u>Bluetooth keyboard</u>.

iPad management

- 1. Charging
- 2. Usage
- 3. Social networking
- 4. Backing up
- 5. Downloading apps and IOS updates
- 6. Apple ID and iTunes account
- 7. Non-school applications
- 8. Messaging
- 9. Home internet
- 10. Digital citizenship
- 11. Learning discussions
- 12. Online safety

Student / Parent Agreement

Students must read this agreement in the company of their parent / carer.

To be signed and returned to school by Tuesday, 4/12/18 - Orientation Day

By signing this agreement, students and their parents / carers accept all conditions of the School's BYOiP policy for the time they are enrolled at TJHS.

Note: iPad minis, smartphones and other mobile phones are not considered an acceptable learning device under the BYOiP policy.

BYOiP School Policy

Equity and support

Where parents/carers are unable to afford the cost of purchasing an iPad for their child, the school may be able to assist.

Device security

The school does not own the device, support the device or warranty the iPad.

Damage and loss

Students should protect their iPad by using a protective case and storing it in their school bag or locker (if they have access to one) when it is not being used.

In cases of malicious damage or theft of a student's iPad, existing school processes regarding behavior management apply.

Parents / carers have the flexibility to buy in-store at any Apple Store or technology retailer for the best price they can negotiate e.g. JB HiFi, Good Guys, Big W, Target etc.

Purchasing ?

Year 7 2019 BYO iPad

Parent Technology Forum


Communication



Skoolbag App.

(available for both Apple and Android devices)

- All families (parents / carers and students) will have access to the TJHS Skoolbag app. which is used for daily communication.
- This application provides alerts, information on upcoming events, copies of school newsletters, current news, access to the school calendar and eforms for your convenience.



School contacts

School phone no: 9521 2805

School email: jannali-h.school@det.nsw.edu.au

Year 7 Student Adviser 2019: Ms Shannon Powell (HSIE)

Year 7 Deputy Principal 2019: Mr Dave Stewart

Teaching & Learning support: Mrs Graham (HT T&L)

Technical support: Mr Doran (HT IA)

Mr Broadbent (TSO)

Equity support: Mr Rick Coleman (Principal)

Survey time:

Using your phone or device:

Type into your browser:

www.menti.com and use the code: 473942

This should take only 2 minutes